### SPECIFICATION SHEET

**COLLECTION: ORIGINS** 

PRODUCT CODE: IND-ORI147A-BLK



### **DESCRIPTION:**

concealed shower valve with diverter single lever wall mounted ceramic cartridge CAR-K35A 2 x 1/2" female inlets 2 x 1/2" female outlets min-max wall mount 70-95mm optimum installation depth 83mm minimum operating pressure 0.2 bar LP shower / 1.5 bar MP bath

### **FINISH:**

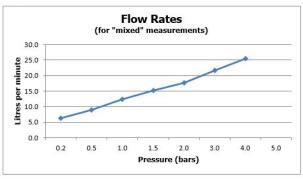
Brushed Black

### **MINIMUM OPERATING PRESSURE:**

0.2 bar LP (shower) 1.5 bar MP (bath)

### **FLOW RATE AT 3.0 BAR FLOW PRESSURE:**

22 L/min





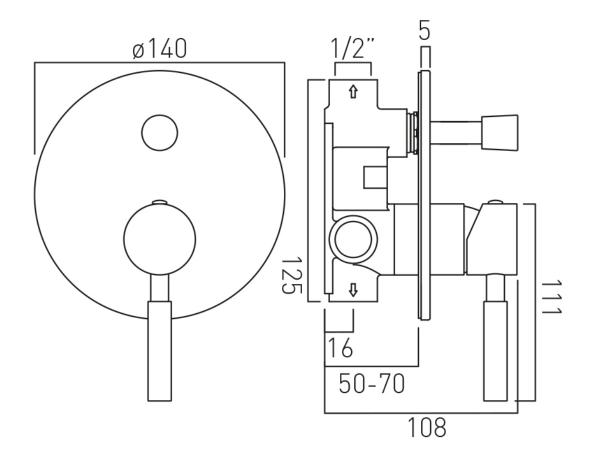




# TECHNICAL DRAWING

**COLLECTION: ORIGINS** 

PRODUCT CODE: IND-ORI147A-BLK





### SPECIFICATION

SHEET

**COLLECTION: INDIVIDUAL** 

PRODUCT CODE: IND-SFMKWO/RO-BLK



### **DESCRIPTION:**

single function mini shower kit wall mounted with hose and bracket with integral outlet 1/2" inlet minimum operating pressure 0.2 bar LP

### FINISH:

Brushed Black

### FLOW REGULATOR:

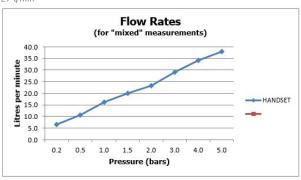
FR-SHOWER/9-C/P

### **MINIMUM OPERATING PRESSURE:**

0.2 bar LP

### **FLOW RATE AT 3.0 BAR FLOW PRESSURE:**

29 l/min





tel: 01934 744466 email: sales@vado.com www.vado.com

where inspiration flows

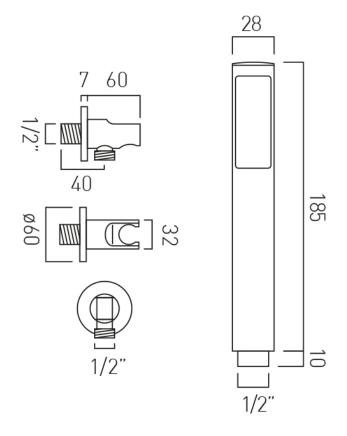
taps | showering | accessories



## TECHNICAL DRAWING

**COLLECTION: INDIVIDUAL** 

PRODUCT CODE: IND-SFMKWO/RO-BLK





### SPECIFICATION SHFFT

**COLLECTION: ORIGINS** 

PRODUCT CODE: IND-ORI140-BLK



### **DESCRIPTION:**

bath spout
wall mounted
1/2" x 12mm threaded connections
sleeve slides entire length of spout
minimum operating pressure 0.2 bar LP

### FINISH:

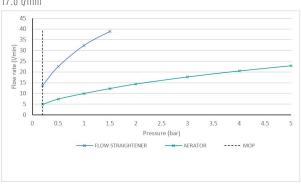
Brushed Black

### **MINIMUM OPERATING PRESSURE:**

0.2 bar LP

### **FLOW RATE AT 3.0 BAR FLOW PRESSURE:**

17.6 L/min









# TECHNICAL DRAWING

**COLLECTION: ORIGINS** 

PRODUCT CODE: IND-ORI140-BLK

